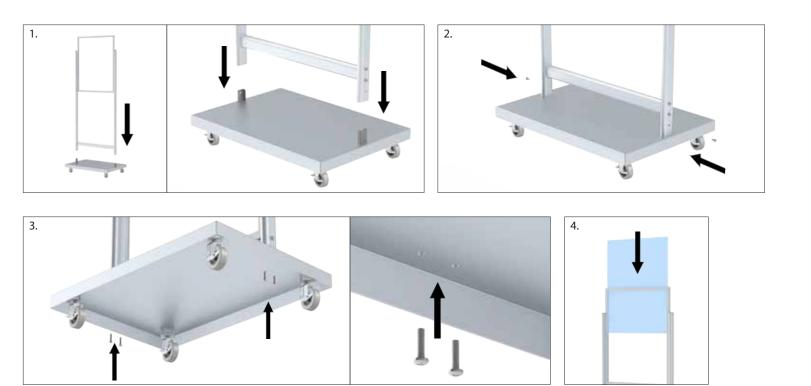

Hercules Roll Around SignHolder[™] - RL Series 65" Tall

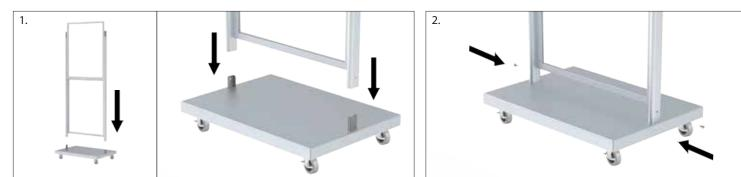
- 1. Slide the uprights over the base stand-offs
- 2. Connect one screw into the side of each upright, attaching the upright to the standoff.
- 3. Connect the underside screws to the uprights at the base.
- 4. Insert the graphic(s).






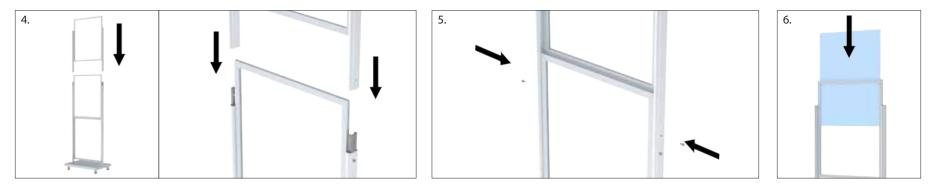
Hercules Roll Around SignHolder[™] - RL Series 94" Tall

- 1. Slide the uprights over the base stand-offs
- 2. Connect one screw into the side of each upright, attaching the upright to the standoff.
- 3. Connect the underside screws to the uprights at the base.
- 4. Slide the upper uprights over the lower uprights.
- 5. Connect the upper uprights using the provided screws.
- 6. Insert the graphic(s).









R3328 shown