EZ EXTEND CIRCLE 5 DISPLAY EZ EXTEND DISPLAYS PRODUCT CODE: EZ-EC60X72






PRODUCT DESCRIPTION

Introducing Round EZ Extend Displays! Score big attention with this simple hoop frame covered in stunning custom graphics. Signature lightweight aluminum snap tubes connect together. Single- or double-sided fabric pillowcase graphic easily zips taut. Steel base provides stability. Available in 3', 5' and 7' diameters.

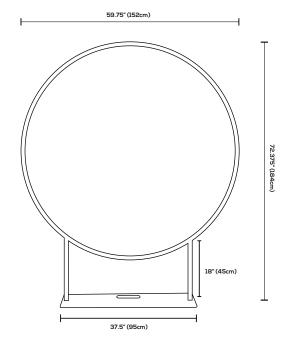
DISPLAY DIMENSIONS	59.75"W x 72.375"H x 10"D
GRAPHIC SIZE	59.75"W x 59.75"H
GRAPHIC MATERIAL	
Dye-Sublimated Stretch Fabric	
GRAPHIC FINISHING	
Pillowcase finishing and zipper sewn across top	
DISPLAY CONSTRUCTION	
Aluminum frame and steel base	
SHIPPING WEIGHTS & DIMENSIONS	
Shipping Weight	20 lbs (stand only) 21 lbs (frame and graphic)
Shipping Dimensions	48.5"L x 13"W x 5"H
LARGE QUANTITY FREIGHT	
Freight Shipping	36 boxes per 48"L x 40"W x 70"H skid
Freight Weight	765 lbs (frame only) 801 lbs (frame & graphic)
GRAPHIC TURN AROUND TIME	
2 business days after proof approval	
AVAILABLE ACCESSORIES	
EZ Tube LED Lights (Black or Silver)	
AVAILABILI	TY CA and PA



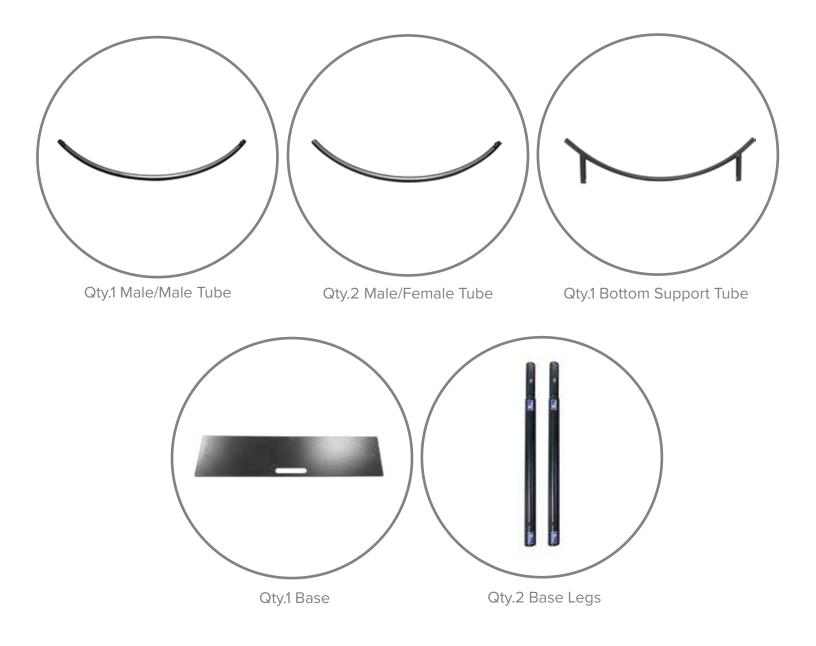




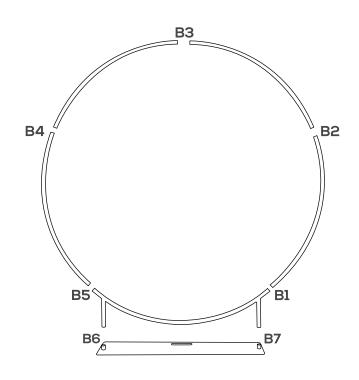
Welded frame design (bottom support)

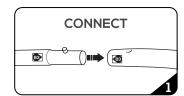


PARTS LIST

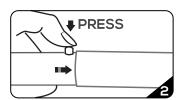


EZ EXTEND CIRCLE DISPLAY INSTRUCTIONS The following instructions are compatible with all shapes and sizes of Round EZ Extend frames.

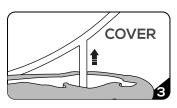




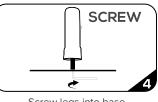
Connect numbered tubes together.



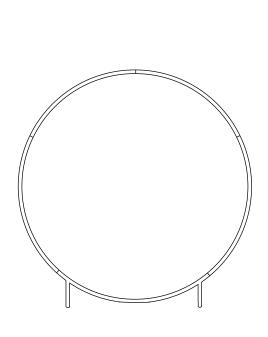
Push button down and insert tube.

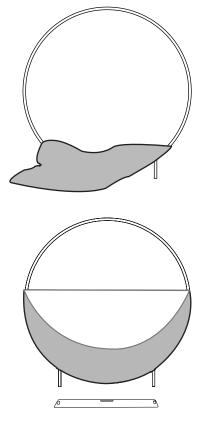


Pull graphic up from bottom of frame and close zippers.



Screw legs into base.







Set up frame, snap tubes together.

Drape bottom of graphic over the bottom of the frame. Thread the "legs" through and insert them into the base. Pull graphic halfway up the frame.

Close zipper over the top of the frame.