

SACAGAWEA DESIGNS

**NOTE:** Graphic files must be @ 150 dpi Finished Size. DO NOT send Flattened Files. Production can not manipulate the content, proportion or color of these files.

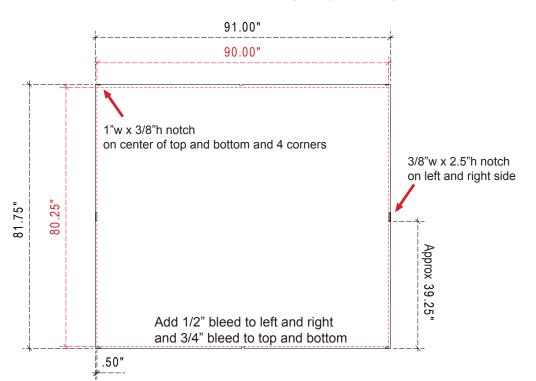
**Product Name: VK-2103** 

Process: Colossus 8-Color

Material: Poly Knit 9

**Effective Date:** 09/20/13

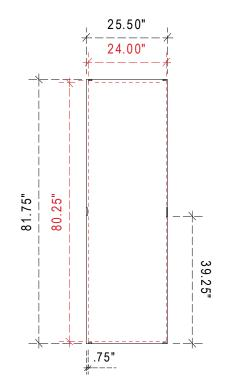
#### Backwall Tension Fabric Graphic (Included)



Finished Size: 91"w x 81.75"h Live Area: 90"w x 80.25"h

Sew 1/2" hook Velcro into front perimeter

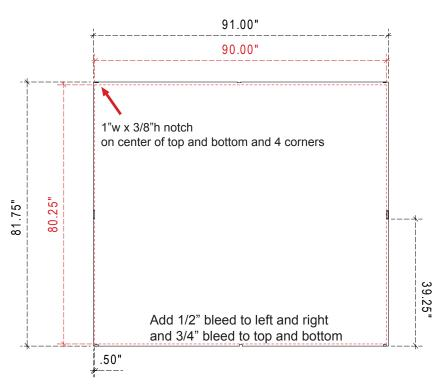
#### Banner Section Graphic (Included)



Finished Size: 25.5"w x 81.75"h Live Area: 24"w x 80.25"h

Sew 1/2" hook Velcro into front perimeter

## Backwall Large Section Graphic (Included)



Finished Size: 91"w x 81.75"h Live Area: 90"w x 80.25"h

Sew 1/2" hook Velcro into front perimeter

**NOTE:** These dimensions are for graphic layout purposes. Graphic needs to be cut and test fitted to Sacagawea frame.



### Sacagawea **Backwall Accessories** (Counter/Monitor)

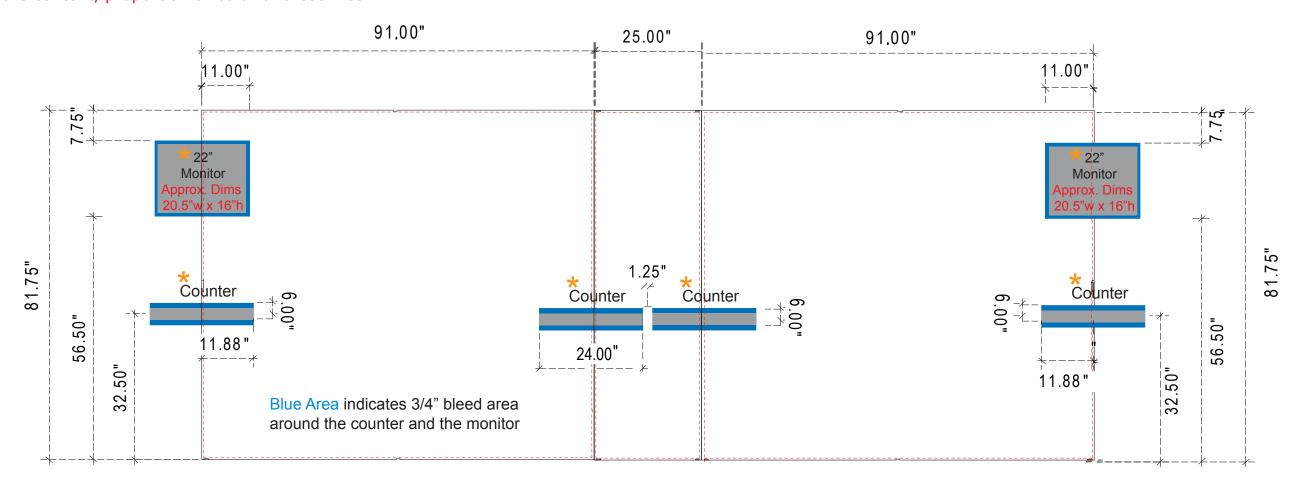
**Product Name:** VK-2103

Process: Colossus 8-Color

Material: Poly Knit 9

Effective Date: 09/20/13

**NOTE:** Graphic files must be @ 150 dpi Finished Size. DO NOT send Flattened Files. Production can not manipulate the content, proportion or color of these files.



**NOTE:** When adding Monitors and Counters to the Sacagawea unit, portions of the graphic will be covered. Please design graphic layout according to suggested locations.

-See Header Graphic Dims for header locations.\*

**NOTE:** These dimensions are for graphic layout purposes. Graphic needs to be cut and test fitted to Sacagawea frame.



#### Sacagawea Backwall Fabric Header Graphic Dims

**Product Name:** VK-2103

**Process:** Colossus 8-Color/

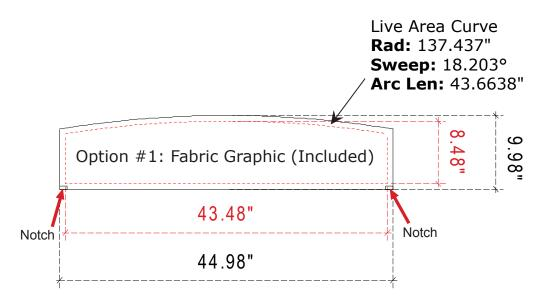
Direct Print

Material: 1/8" Sintra

**Effective Date:** 09/20/13

**NOTE:** Graphic files must be @ 150 dpi Finished Size. DO NOT send Flattened Files. Production can not manipulate the content, proportion or color of these files.

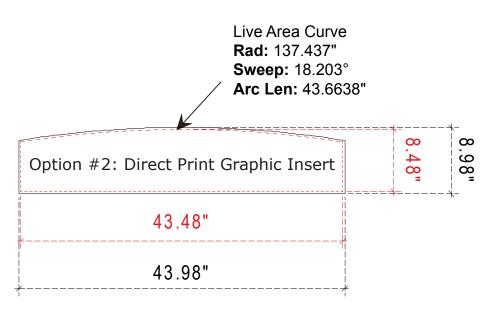
## Header Fabric Graphic



**Finished Size:** 44.98"w x 9.98"h **Live Area:** 43.48"w x 8.48"h

Add 3/4" bleed around perimeter Sew 1/2" Velcro into front perimeter

# 1/4" Direct Print Header Graphic



**Finished Size:** 43.98"w x 8.98"h **Live Area:** 43.48"w x 8.48"h

Add 1/4" bleed around perimeter





**NOTE:** Graphic files must be @ 150 dpi Finished Size. DO NOT send Flattened Files. Production can not manipulate the content, proportion or color of these files.

**Product Name:** VK-2103

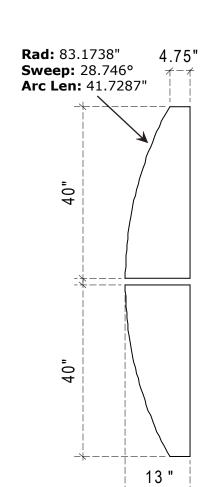
**Process:** Direct Print

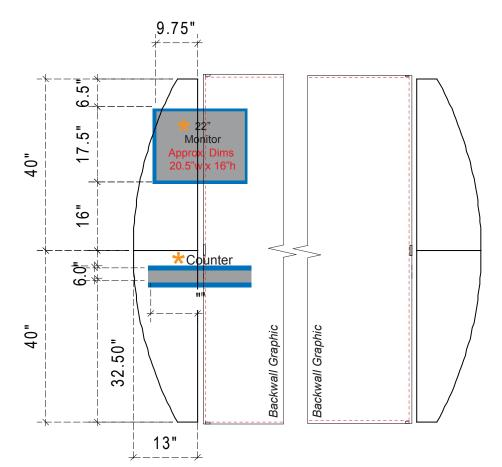
**Material:** 1/8" Sintra or Plex

**Effective Date:** 09/20/13

### A small portion of your graphic(s) may be hidden by monitor and counter. Please use these diagrams to position your graphics correctly.

Convex Wing for T-Series 20' Unit includes (2) Bottom Panels and (2) Upper Panels





**NOTE:** These dimensions are for graphic layout purposes. Graphic needs to be cut and test fitted to Sacagawea frame.

