
Vector Frame S-04

VF-S-04

Vector Frame is a collection of modern extrusion-based fabric graphic banner displays. Vector Frame is easy to assemble and disassemble and provides your choice of single-sided or double-sided integrated fabric graphic murals.



We are continually improving and modifying our product range and reserve the right to vary the specifications without prior notice. All dimensions and weights quoted are approximate and we accept no responsibility for variance. E&OE. See Graphic Templates for graphic bleed specifications.

features and benefits

- 50mm silver extrusion frame
- Single or double-sided SEG dye-sublimated fabric graphics
- Easy assembly

- Comes packaged in one OCL wheeled molded case for transport or storage
- Lifetime hardware warranty against manufacturer defects

dimensions

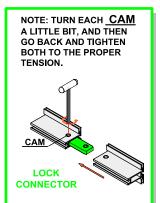
Hardware	Graphic
Assembled unit: 95.35"w x 94.74"h x 19.685"d approx. 2421.89mm(w) x 2406.396mm(h) x 499.999mm(d)	Total visual area: 94.375" w x 94.375"h 2397mm(w) x 2397mm(h) Refer to related graphic templates for more information
Shipping	
Shipping dimensions: One OCL case: 19"l x 19"w x 56"h 483mm(l) x 483mm(w) x 1422mm(h)	
Approximate shipping weight (entire kit): 56 lbs / 25.4 kgs	

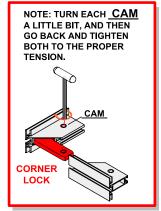
additional information

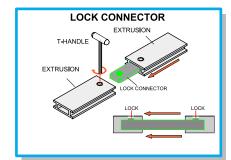
Graphic material: Dye-sublimated fabric

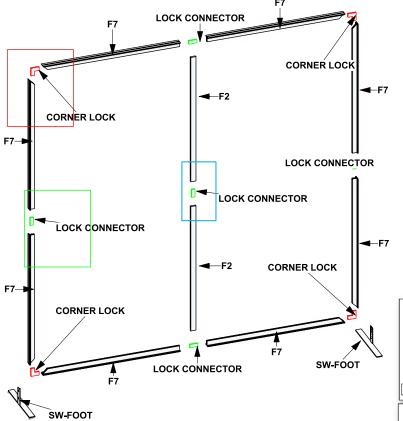
Optional lighting available

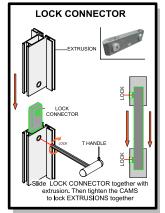
Code	#	Description
F7	8	PHFC2-1200-3[47.25"] (Mitre / Corner Lock one end - straight cut & lock hole other end
LOCK CONNECTOR	5	END TO END LOCK CONNECTOR
CORNER LOCK	4	90 DEGREE CB9 CORNER LOCK CONNECTOR
F2	2	1155MM[45.47"]PH EXTRUSION W/1 LOCK
SW-FOOT	2	500MM FLAT FOOT FOR SMARTWALL FRAMES

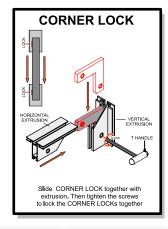


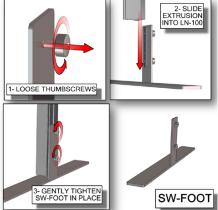


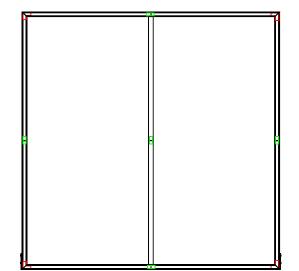












ode	#	Description	
RAPHIC A		94.49"H X 94.49"W SINGLE SIDED DYESUB GRAPHIC (UNLINED) PRINTED ON OXFORD W/ FCE-2 AL	LL 4 SIDES
		GRAI	PHIC A
			GRAPHIC PULL TABS PULL TABS Install graphic by pressing into the top and bottom channels of extrusion. To pull graphics out of the channels use tabs on the front side
			Light clip

Slide the light clip into the light. Then slide the light at an angle and gently lower down.

Vector Frame Banners and Light Boxes

Banners:











Vector Frame Banner VF-R-05



Vector Frame Banner VF-S-04







Lightboxes:



Vector Frame Lightbox VF-LF-R-01

VF-LB-S-01



Vector Frame Lightbox VF-LB-R-02



Vector Frame Lightbox VF-LB-R-03



Vector Frame Lightbox VF-LB-R-04



Vector Frame Lightbox VF-LB-R-05



Vector Frame Lightbox VF-LB-S-04



Vector Frame Lightbox VF-LB-S-02

