OPE	BLEED NE (ADD TO FINIS	
	TOP:	1.5″
	BOTTOM:	1.5″
	LEFT SIDE:	2″
	RIGHT SIDE:	2″

OPTION_2: GROMMETS AND ROP



BLEED NEEDED

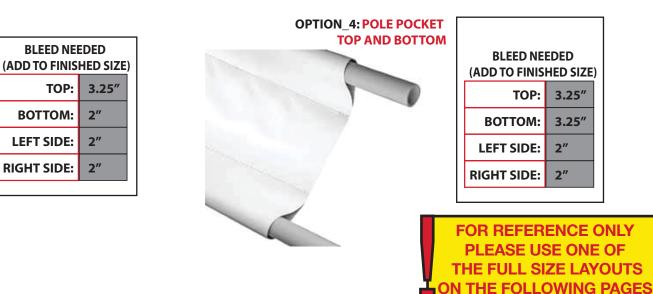
(ADD TO FINIS	HED SIZE
TOP:	2″
BOTTOM:	2″
LEFT SIDE:	2″
RIGHT SIDE:	2″

OPTION_1: GROMMETS ONLY

OPTION 3: POLE POCKET

TOP ONLY






ACCEPTABLE FILE FORMATS:




- Adobe Illustrator (.ai, .pdf, .eps)
 All Fonts Outlined
- Images Embedded



Adobe Photoshop (.psd, .tif, .jpg)
200 DPI at 100% Scale









OPTION_1: GROMMETS ONLY 3" x 8" Banner

TEMPLATE KEY
 GROMMET BLEED AREA FINISHED SIZE SAFE AREA STITCH LINE
BLEED AREA 99"W x 39"H (1.5" on all sides) Area of art that is used for finishing product. Background color/image should extend into this area.
FINISHED SIZE 96"W x 36"H Area of art that is visible after finishing product. Background color/image should extend into the bleed area.
STITCH LINE 93"W x 33"H
SAFE AREA 92"W x 32"H Recommended area to place artwork. Artwork within this area will be safe from variance in cut of finished edge /stitch line.
Using PMS colors in your art is recommended but an exact match cannot be guaranteed.
Digital products are printed CMYK (4 color) process from your art file.



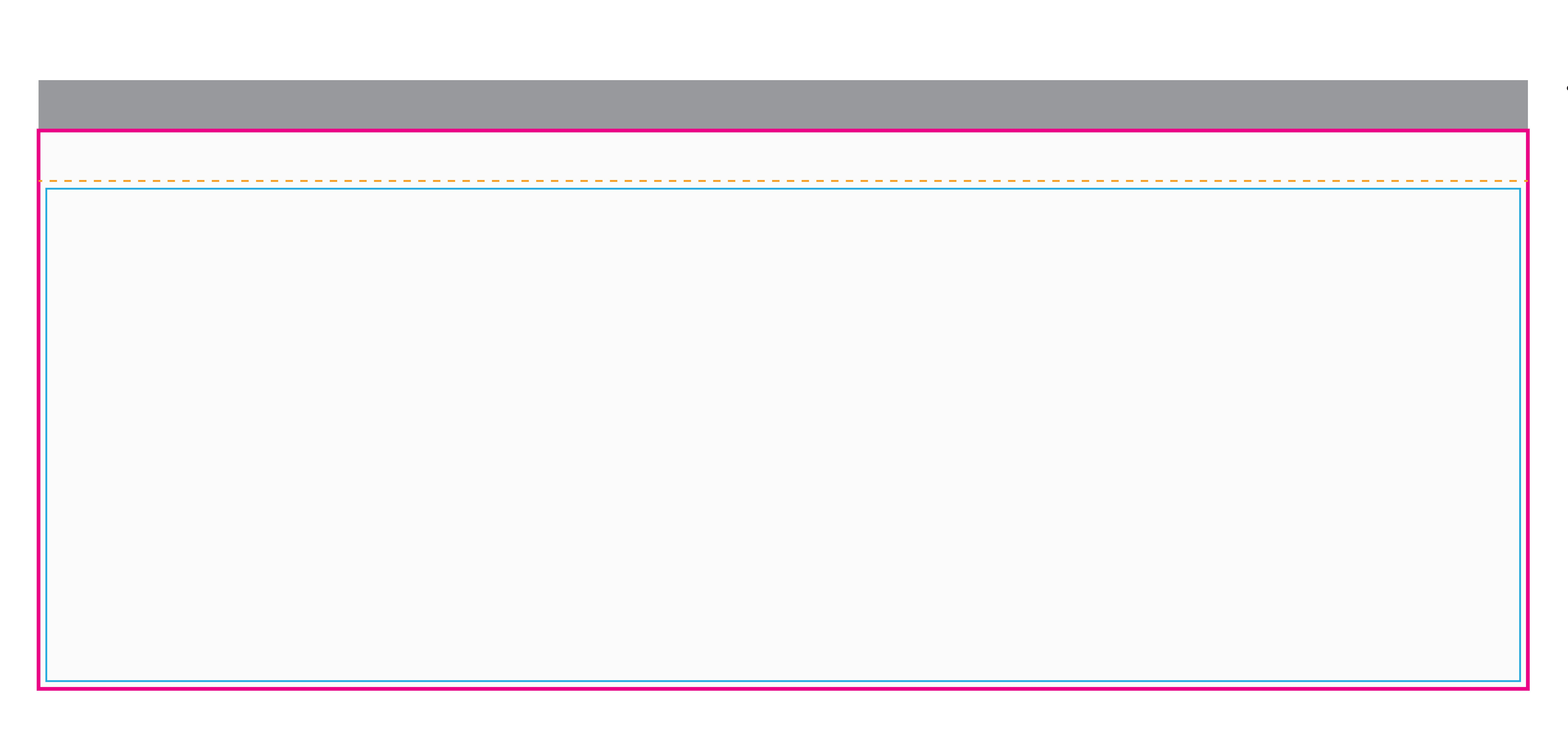




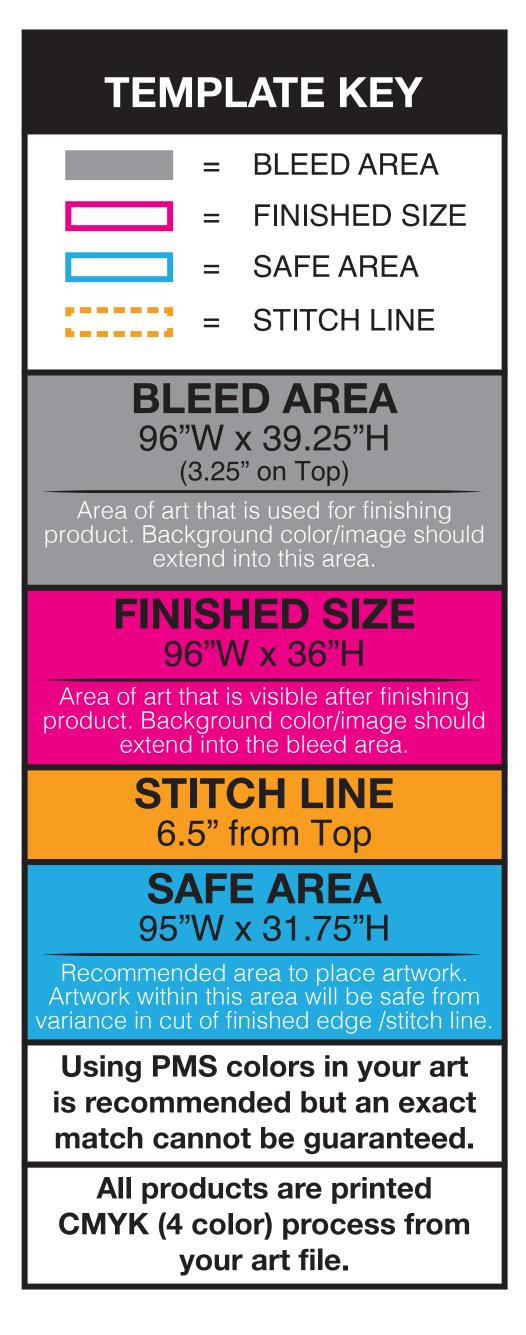



OPTION_2: GROMMETS & ROPE 3" x 8" Banner

TEMPLATE KEY
 = GROMMET = BLEED AREA = FINISHED SIZE = SAFE AREA = STITCH LINE
BLEED AREA 99"W x 39"H (1.5" on all sides) Area of art that is used for finishing product. Background color/image should extend into this area.
FINISHED SIZE 96"W x 36"H Area of art that is visible after finishing product. Background color/image should extend into the bleed area.
STITCH LINE 93"W x 33"H
SAFE AREA 92"W x 32"H
Recommended area to place artwork. Artwork within this area will be safe from variance in cut of finished edge /stitch line.
Using PMS colors in your art is recommended but an exact match cannot be guaranteed.
Digital products are printed CMYK (4 color) process from your art file.



OPTION_3: TOP POLE POCKET 3" x 8" Banner





OPTION_4: POLE POCKETS-TOP & BOTTOM 3" x 8" Banner

TEMPLATE KEY
 = BLEED AREA = FINISHED SIZE = SAFE AREA = STITCH LINE
BLEED AREA 96"W x 42.5"H (3.25" on top and bottom) Area of art that is used for finishing product. Background color/image should extend into this area.
FINISHED SIZE 96"W x 36"H Area of art that is visible after finishing product. Background color/image should extend into the bleed area.
STITCH LINE 3.25" from top & bottom
SAFE AREA 94"W x 29.5"H Recommended area to place artwork. Artwork within this area will be safe from variance in cut of finished edge /stitch line.
Using PMS colors in your art is recommended but an exact match cannot be guaranteed.
Dye-Sub products are printed CMYK (4 color) process from your art file.