Hybrid Pro Counter 02

HPC-02

All Hybrid Pro™ Modular counters feature accessible storage and locking doors. Purchased printed fabric graphics or rigid infill panels allow for your messaging and branding.



features and benefits:

- White laminate cabinet
- Dye-sub push-fit fabric graphic either opaque or backlit
- Locking storage door in back
- Easy step-by-step instructions

- Kit includes laminated cabinet, custom side and top laminated accent panel, locking storage door, one vinyl graphic and one woodcrate case
- Lifetime hardware warranty against manufacturer defects

dimensions:

| uillielisiolis. | |
|--|--|
| Hardware | Graphic |
| Assembled unit: 70.88"w x 39.375"h x 23.63"d 1800mm(w) x 1000mm(h) x 600.2mm(d) Counter holds max weight 50 lbs / 22.68 kgs | Total visual area: 45.75" w x 26.0625"h Please be sure to include a 2" bleed around the perimeter. Refer to related graphic templates for more information |
| Shipping | - |
| Shipping dimensions - ships in 1 case: 1 WOODCRATE case: 73"l x 48"h x 39"d 1854mm(l) x 1219mm(w) x 991mm(h) Approximate shipping weight (entire kit): 489 lbs / 222 kgs | |

additional information:

Graphic material: dye-sub graphic either opaque or backlit

Aluminum offsets

Laminate counter color options:









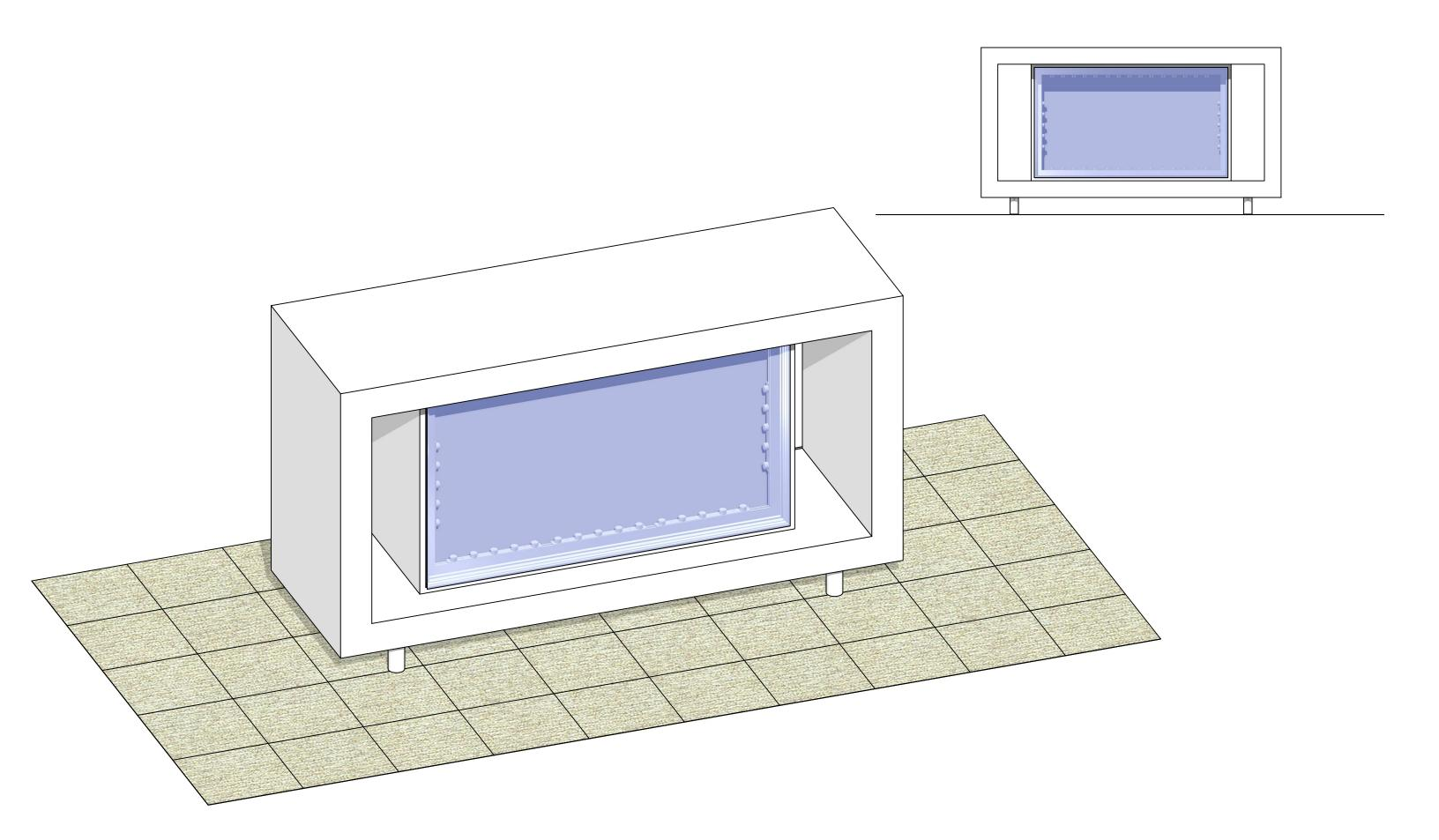
dove bl grey

desig

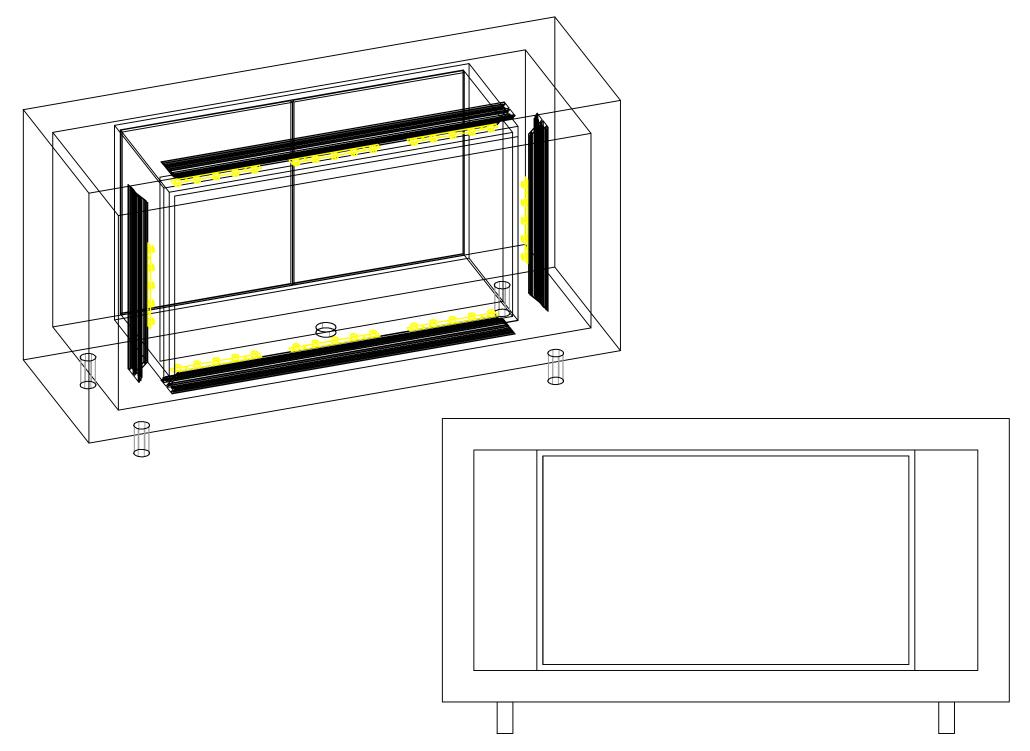
fusion maple

We are continually improving and modifying our product range and reserve the right to vary the specifications without prior notice. All dimensions and weights quoted are approximate and we accept no responsibility for variance. E&OE. See Graphic Templates for graphic bleed specifications.

R-HPC-02-A

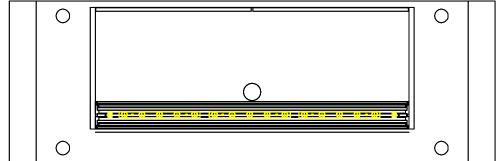


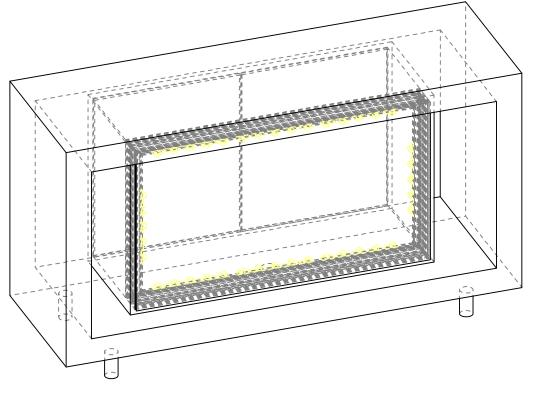
| Code | # | Description |
|----------------|---|--|
| SO-3 BARREL | 4 | 3" STAND OFF |
| R-HPC-02 | 1 | 6'X3'X2' CUSTOM COUNTER WITH INTERNAL 4" SMARTWALL ON FRONT AND DOUBLE DOOR BACK |
| R107 | 2 | 1162MM (45.75") PHFC4 EXTRUSION WITH MITRE CUT BOTH ENDS |
| R106 | 2 | 662MM (26.06") PHFC4 EXTRUSION WITH MITRE CUT BOTH ENDS WITH SIDE CAM LOCKS |
| LED-WHT-DB-300 | 8 | 300MM (11.81") LENGTH LED LIGHTS FOR DIRECTIONAL BACKLIGHT |
| GRAPHIC | 1 | 26 1/16" (H) X 45 3/4" (W) BACKLIT DYESUB GRAPHIC W/ FCE-2 (SEG) ON PERIMETER |
| UNPRINTED | 1 | 26 1/16" (H) X 45 3/4" (W) WHITE FABRIC W/ FCE-2 (SEG) ON PERIMETER |

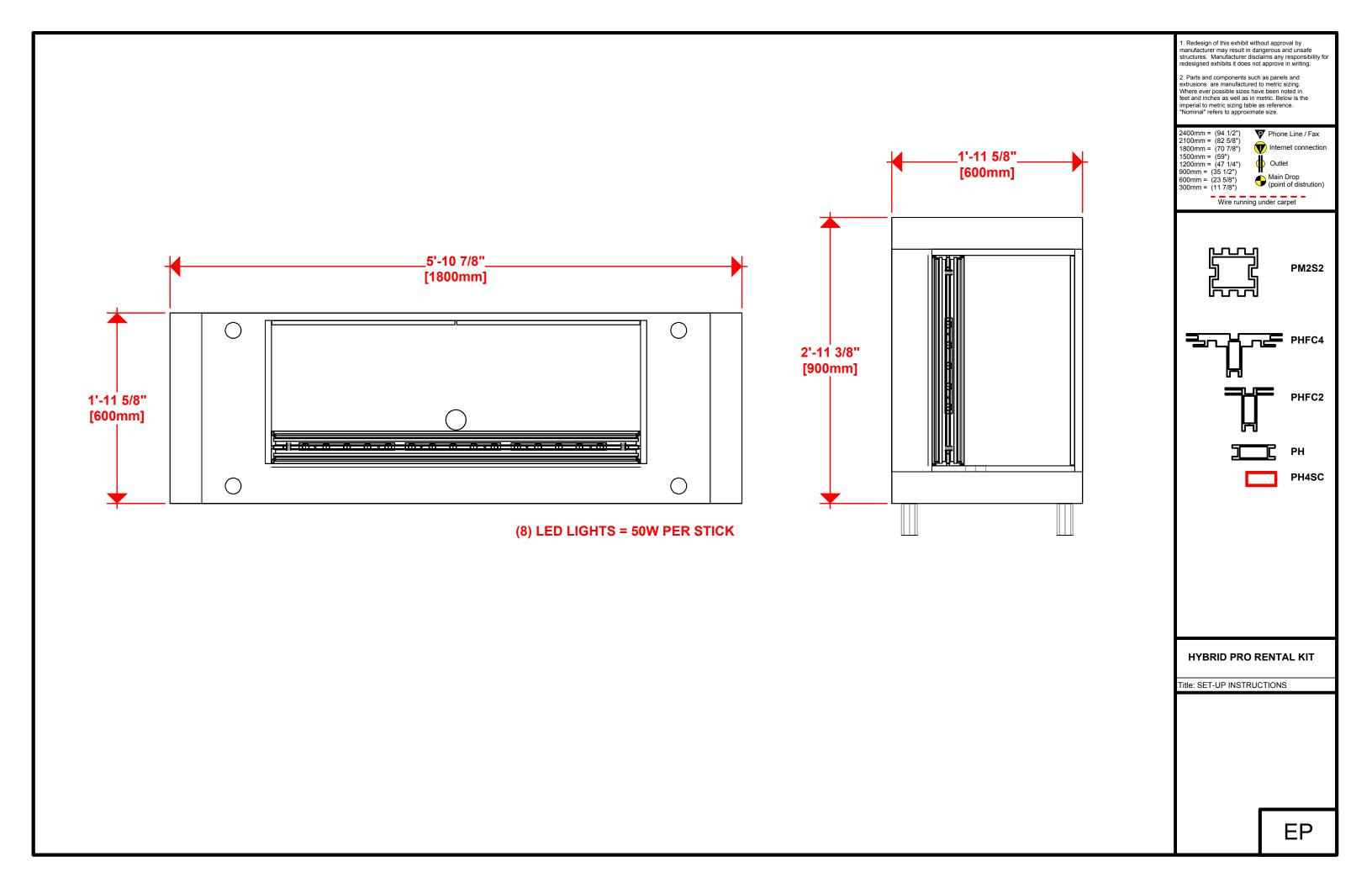


BOM

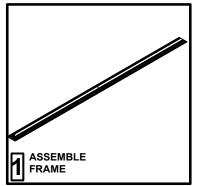
R-HPC-02

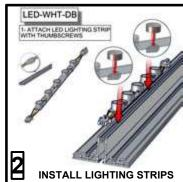


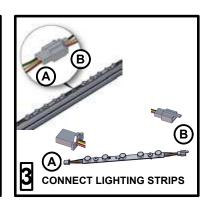




LED-WHT-DB-300 LIGHTS

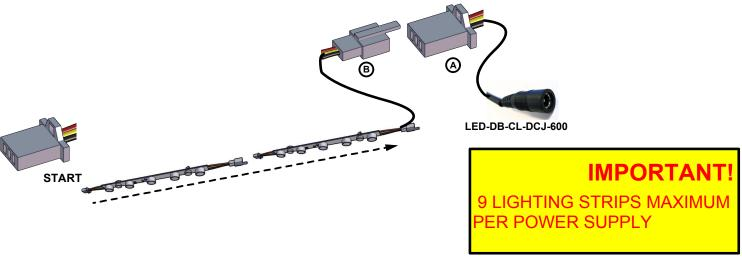


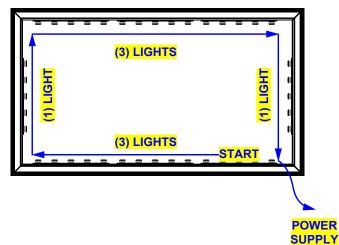













END LINE CONNECTORS & POWER SUPPLY

EXTENSION CORDS

HARDWARE

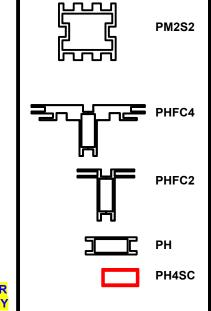


 Redesign of this exhibit without approval by manufacturer may result in dangerous and unsafe structures. Manufacturer disclaims any responsibility for redesigned exhibits it does not approve in writing.

Parts and components such as panels and extrusions are manufactured to metric sizing. Where ever possible sizes have been noted in feet and inches as well as in metric. Below is the imperial to metric sizing table as reference. "Nominal" refers to approximate size.

2400mm = (94 1/2")
2100mm = (82 5/8")
1800mm = (70 7/8")
1500mm = (59")
1200mm = (47 1/4")
900mm = (35 1/2")
600mm = (35 5/8")
300mm = (11 7/8")

Wire running under carpet

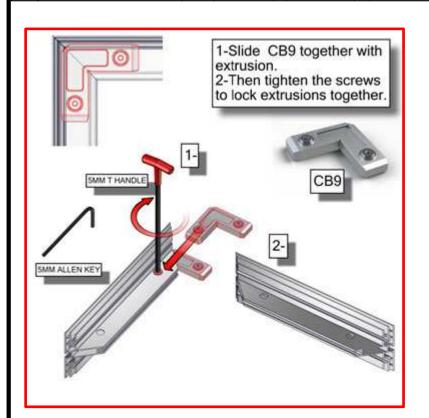


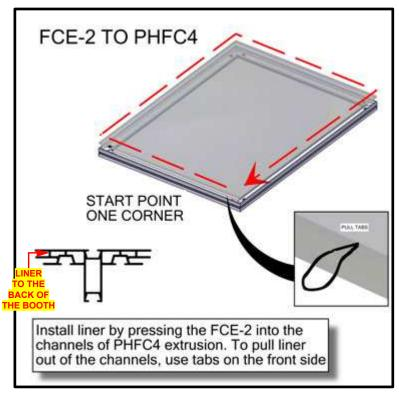
HYBRID PRO RENTAL KIT

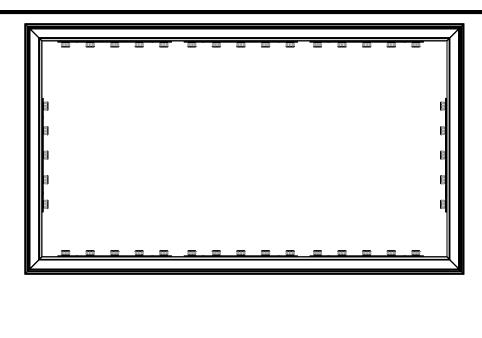
Title: SET-UP INSTRUCTIONS

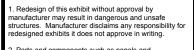
1

| Code | # | Description |
|----------------|---|---|
| R107 | 2 | 1162MM (45.75") PHFC4 EXTRUSION WITH MITRE CUT BOTH ENDS |
| R106 | 2 | 662MM (26.06") PHFC4 EXTRUSION WITH MITRE CUT BOTH ENDS WITH SIDE CAM LOCKS |
| LED-WHT-DB-300 | 8 | 300MM (11.81") LENGTH LED LIGHTS FOR DIRECTIONAL BACKLIGHT |
| GRAPHIC | 1 | 26 1/16" (H) X 45 3/4" (W) BACKLIT DYESUB GRAPHIC W/ FCE-2 (SEG) ON PERIMETER |
| UNPRINTED | 1 | 26 1/16" (H) X 45 3/4" (W) WHITE FABRIC W/ FCE-2 (SEG) ON PERIMETER |









2. Parts and components such as panels and extrusions are manufactured to metric sizing. Where ever possible sizes have been noted in feet and inches as well as in metric. Below is the imperial to metric sizing table as reference. "Nominal" refers to approximate size.



Phone Line / Fax

Outlet 900mm = (35 1/2") Main Drop (point of distrution) 600mm = (23 5/8") 300mm = (11 7/8")

Wire running under carpet



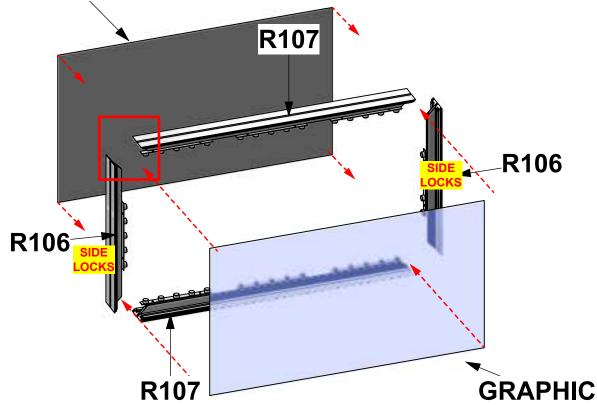


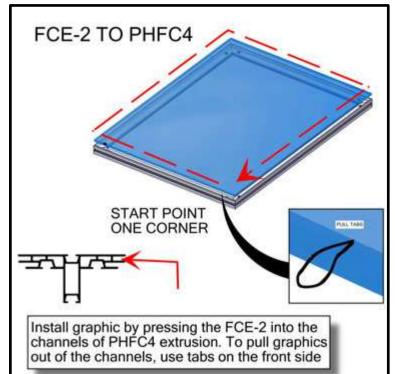








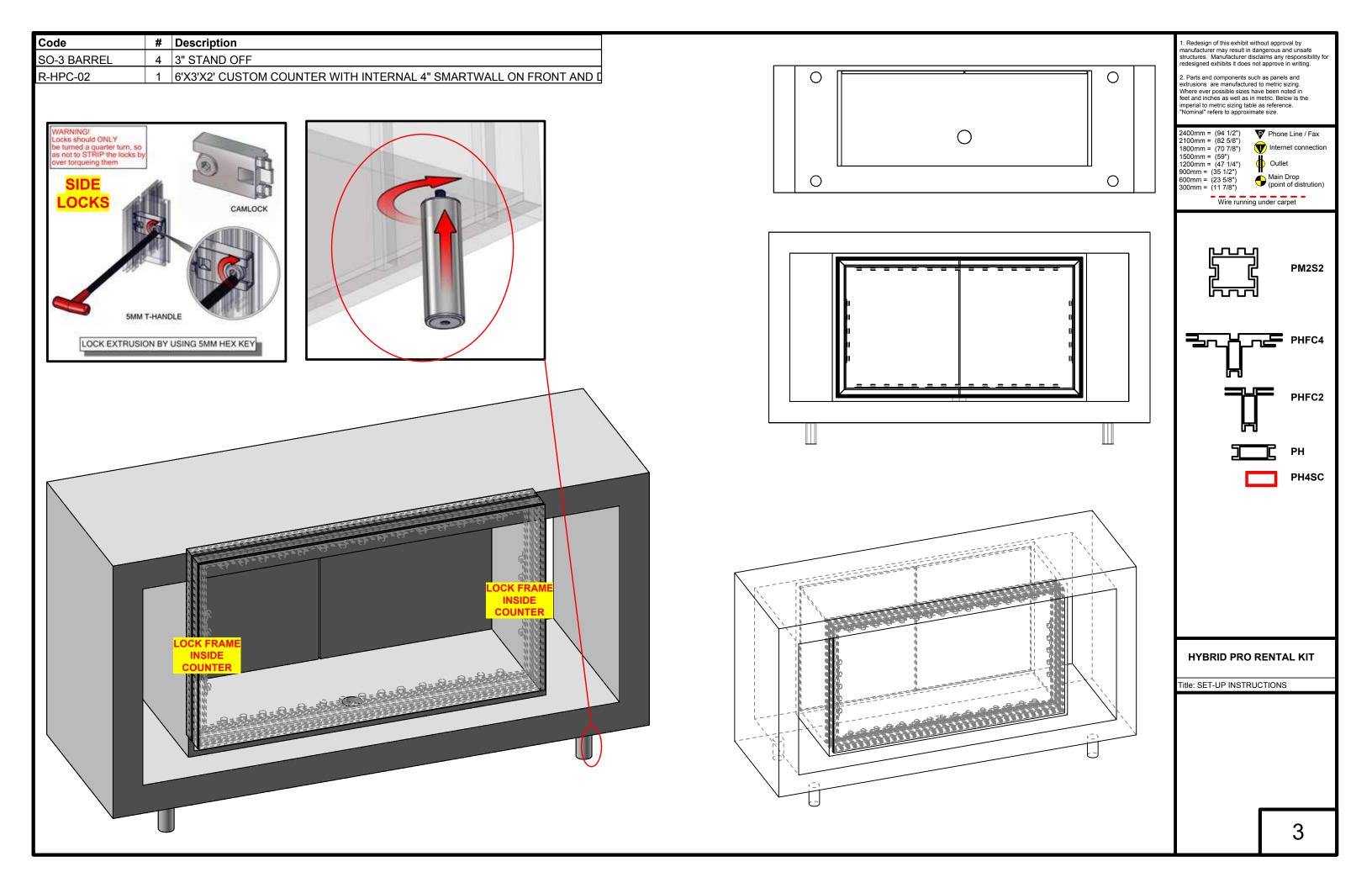




HYBRID PRO RENTAL KIT

Title: SET-UP INSTRUCTIONS

2



PACKING INSTRUCTIONS



1 R-HPC-02

CASE#1



