Formulate Backwall Connector

FMLT-WBWC

The Formulate[™] Backwall Connector is an ideal accessory to connect two 10ft Formulate backwalls (excluding VC6). It features a pillowcase fabric graphic and connects easily to create the appearance of one seamless display.





We are continually improving and modifying our product range and reserve the right to vary the specifications without prior notice. All dimensions and weights quoted are approximate and we accept no responsibility for variance. E&OE. See Graphic Templates for graphic bleed specifications.

features and benefits:

- State-of-the-art 30mm aluminum tube
- frame with snap button assembly
- Easy to store and ship
- Quick to set up

- Kit includes: one frame, one dye-sublimated zipper pillowcase graphic, and one wheeled molded OCL storage case
- Lifetime hardware warranty against manufacturer defects

dimensions:

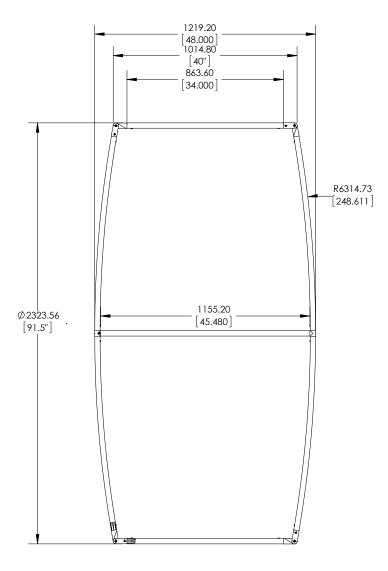
Hardware	Graphic		
Assembled unit: 48"w x 91.5"h	Total visual area: 48"w x 91.5"h		
Approximate weight (includes graphic): 17 lbs / 7.7 kg	Please be sure to include the 2" bleed around the perimeter.		
Shipping	Refer to related graphic template for more information.		
Shipping dimensions: 1 OCL case: 19"l x 19"w x 56"h 1194mm(l) x 432mm(w) x 178mm(h)			
Approximate shipping weight (with case): 37 lbs / 16.8 kg			

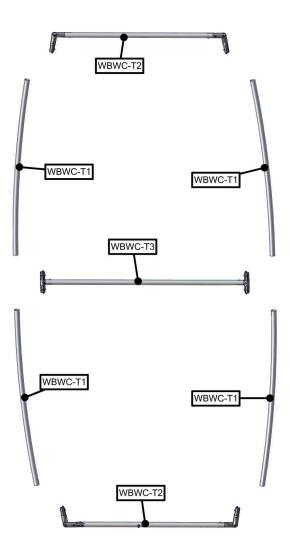
additional information:

Graphic material: Dye-sublimated zipper pillowcase fabric; single sided

*Not compatible for use with WV10-06 backwall due to size differences

Parts Included			
Part Label	Qty	Part Code	
48" x 91.5" FABRIC PILLOWCASE GRAPHIC	x1	WBWC-G	
ТСНЗО ВАСК ТО ВАСК	x2	ТСНЗО ВАСК ТО ВАСК	
R6300MM X 30MM TUBE (1075 ARC)	x4	WBWC-T1	
863MM X 30MM TUBE WITH TC-30-A (100) BOTH ENDS	x2	WBWC-T2	
1155MM X 30MM TUBE WITH PART TC-30-T BOTH ENDS	x1	WBWC-T3	

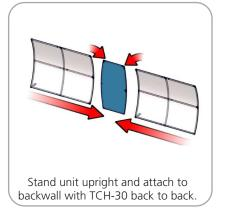


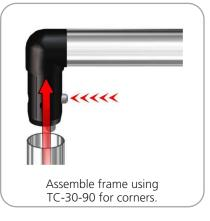


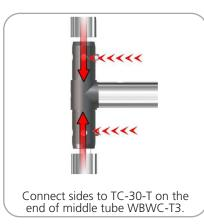
STEP 1: ASSEMBLE FRAME



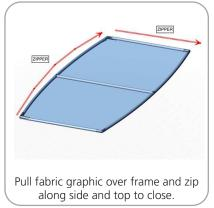
STEP 3: ATTACH TO BACKWALL

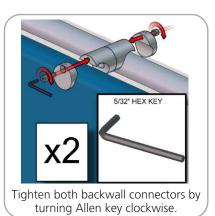






STEP 2: ATTACH GRAPHIC





Check out these related products:

The Formulate line is a collection of stylish, ergonomically designed tabletop, 8ft, 10ft, 20ft exhibits, hanging structures, and display accessories. Formulate combines state-of-the-art zipper pillowcase dye-sublimated fabric coverings with a premium lightweight aluminum structure. Formulate is efficient, easy to assemble and disassemble, and offers remarkable style options and choices.

