Formulate Tabletop 1

FMLT-WTT-V01

Formulate is a collection of sophisticated, ergonomically designed exhibit booths. Formulate combines state-of-the-art zipper pillowcase dye-sublimated fabric coverings with advanced lightweight aluminum structures to provide unique design, functionality, and style. The excellence of the Formulate line of displays, hanging structures and products is simply unmatched. Stretch fabric graphics are hand-sewn, durable and dry-cleanable.



We are continually improving and modifying our product range and reserve the right to vary the specifications without prior notice. All dimensions and weights quoted are approximate and we accept no responsibility for variance. E&OE. See Graphic Templates for graphic bleed specifications.

features and benefits:

- State-of-the-art 30mm aluminum tube frame with snap button assembly
- Fite on a Cft wide table
- Fits on a 6ft wide table
- Easy to store and ship
- Quick to assemble

- Kit includes: one frame, one dye-sublimated zipper pillowcase graphic, and one wheeled molded OCA-2 storage case
- Lifetime hardware warranty against manufacturer defects

dimensions:

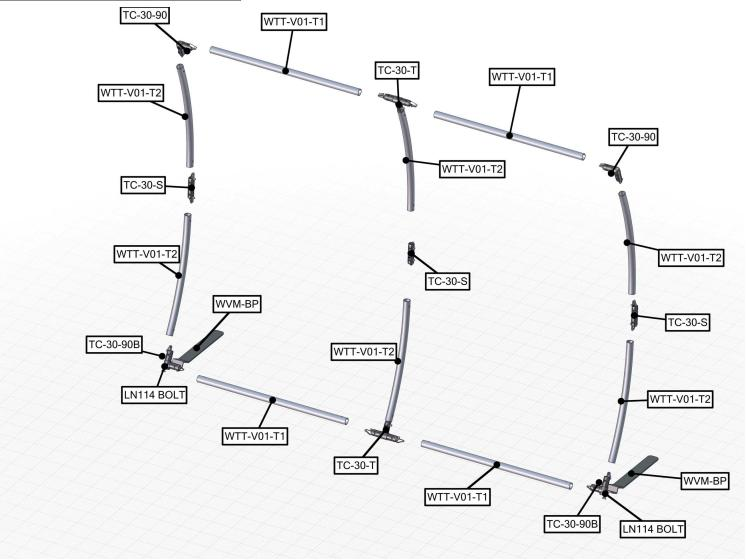
į

Hardware	Graphic	
Assembled unit: 62"w x 45.36"h x 15.73"d 1575mm(w) x 1152mm(h) x 399.5mm(d) Approximate weight: 17 lbs /7.7 kg	Total visual area: 62"w x 45.5"h 1575mm(w) x 1156mm(h) Please be sure to include a 2" bleed around the perimeter.	
Shipping	Refer to related graphic template for more information.	
Shipping dimensions: 1 OCA-2 case: 34"l x 15"w x 7"h 864mm(l) x 381mm(w) x 178mm(h) Approximate shipping weight (with case): 25 lbs / 11.3 kg		

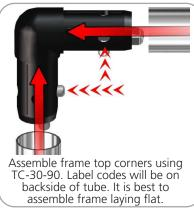
additional information:

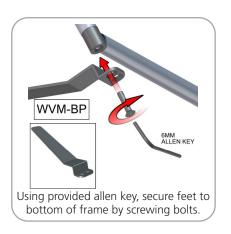
Graphic material: dye-sublimated zipper pillowcase fabric


Parts Included			
Part Label	Qty	Part Code	
LN114 BOLT	x2	LN114 BOLT	
90 DEGREE ELBOW JOINT FOR 30MM TUBING WITH INSERT FOR BASEPLATE	x2	TC-30-90B	
90 DEGREE ELBOW JOINT FOR 30MM TUBING	x2	TC-30-90	
INLINE CONNECTOR FOR 30MM TUBING	x3	TC-30-S	
T JUNCTION FOR 30MM TUBING	x2	TC-30-T	
30MM STRAIGHT TUBE (738MM)	x4	WTT-V01-T1	
30MM CURVED TUBE (R1210MM X 550MM)	х6	WTT-V01-T2	
STEEL PLATE FOR WVC	x2	WVM-BP	
TABLETOP FABRIC GRAPHIC	x1	WTT-V01-G	



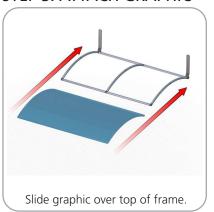
STEP 1: ASSEMBLE FRAME






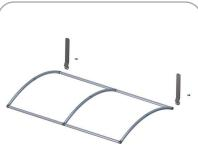


STEP 3: ATTACH GRAPHIC

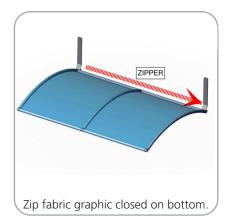




STEP 2: ATTACH FEET



Once frame is connected attach feet. It is best to assemble with frame still laying flat. See next step for detail.





Check out these related products:

The Formulate line is a collection of stylish, ergonomically designed tabletop, 8ft, 10ft, 20ft exhibits, hanging structures, and display accessories. Formulate combines state-of-the-art zipper pillowcase dye-sublimated fabric coverings with a premium lightweight aluminum structure. Formulate is efficient, easy to assemble and disassemble, and offers remarkable style options and choices.

