# Formulate 20' Straight

#### FMLT-WS20-01

Formulate<sup>™</sup> is a collection of sophisticated, ergonomically designed exhibit booths. Formulate combines state-of-the-art zipper pillowcase dye-sublimated fabric coverings with advanced lightweight aluminum structures to provide unique design, functionality, and style. The excellence of the Formulate line of displays, hanging structures and products is simply unmatched. Stretch fabric graphics are hand-sewn, durable and dry-cleanable.



We are continually improving and modifying our product range and reserve the right to vary the specifications without prior notice. All dimensions and weights quoted are approximate and we accept no responsibility for variance. E&OE. See Graphic Templates for graphic bleed specifications.

### features and benefits:

- State-of-the-art 50mm aluminum tubing with heavy duty internal spigot connectors
- Easy to store and ship
- Quick to set up

- Kit includes: one frame, one dye-sublimated zipper pillowcase graphic, and two wheeled molded OCL storage cases
  Lifetime hardware warranty against
- manufacturer defects

#### dimensions:

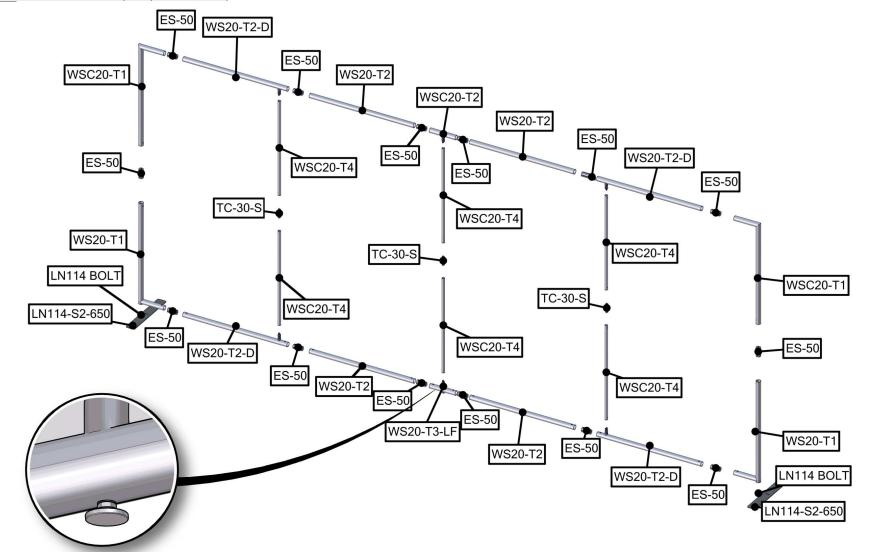
Hardware	Graphic
Assembled unit: 227.87"w x 92.5"h x 17.7"d 5788mm(w) x 2349.5mm(h) x 449.5mm(d)	Total visual area: 226″w x 91.5″h 5740mm(w) x 2324mm(h)
Approximate weight (includes graphic): 74.81 lbs / 34 kg	Please be sure to include a 2" bleed around the perimeter.
Shipping	Refer to related graphic template for more information.
Shipping dimensions: 2 OCL cases: 19"l x 19"w x 56"h 483mm(l) x 483mm(w) x 1422mm(h) Approximate shipping weight (with case): 116.81 lbs / 53 kg	

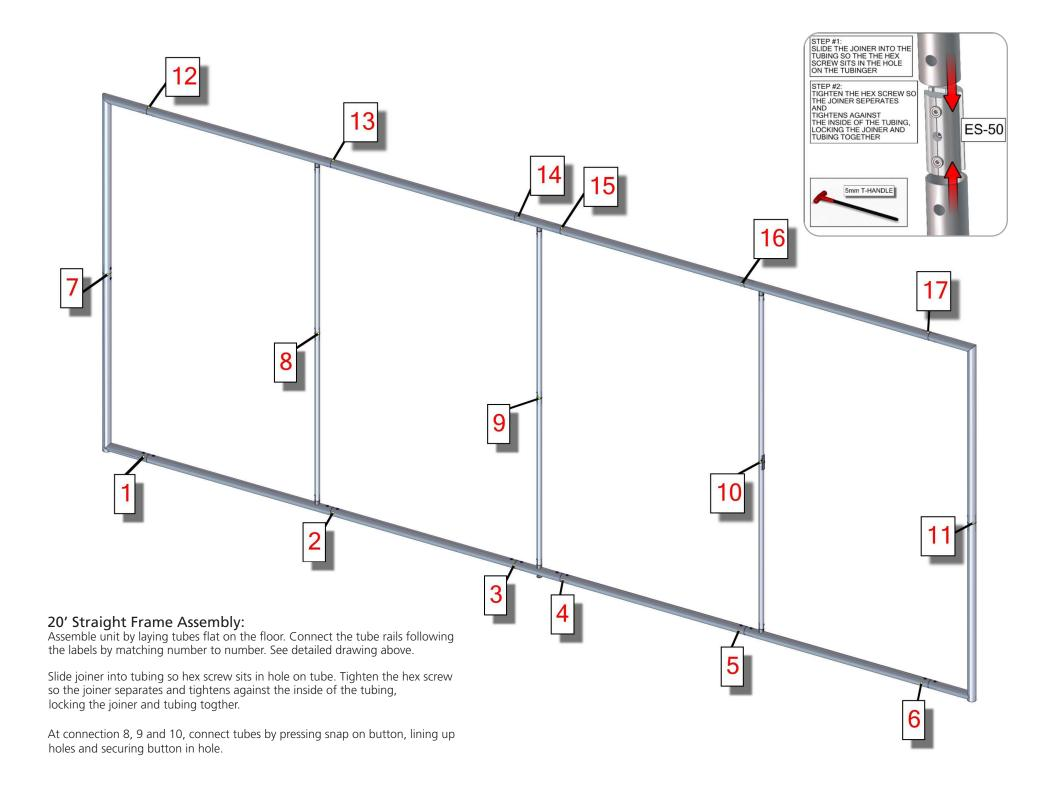
#### additional information:

Graphic material: Dye-sublimated zipper pillowcase fabric


Optional accessories: Lumina 8-50 watt halogen lighting, literature pocket, stand-off literature rack, stand-off graphic shelf, graphic header, larger freight cases

Parts Included		
Part Label	Qty	Part Code
EXPANDING SPIGOT FOR 50MM TUBE	x14	ES-50
20' FABRIC GRAPHIC	x1	WS20-01-G
LN114 BOLT	x2	LN114 BOLT
650MM LONG LN114-S2 STEEL BASE PLATE	x2	LN114-S2-650
INLINE CONNECTOR FOR 30MM TUBING	x2	TC-30-S
300MM X 50MM TUBE WITH LEVELING FOOT	x1	WS20-T3-LF
CORNER TUBE WITH M10 INSERT	x2	WS20-T1
1210MM X 50MM TUBE	x4	WS20-T2
1210MM X 50MM TUBE SECTION WITH PART D	x4	WS20-T2-D
1093MM X 30MM TUBE	x6	WSC20-T4

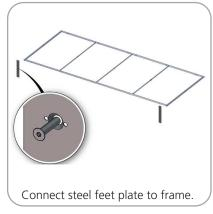


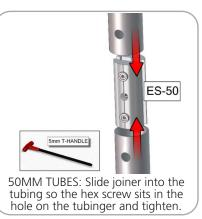


#### STEP 1: ASSEMBLE FRAME



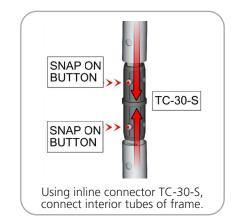
#### STEP 2: ATTACH FEET



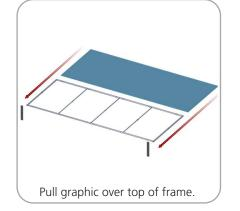




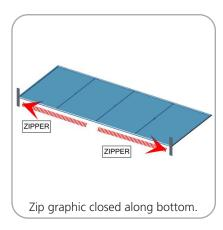
tube of frame, repeat on other side.

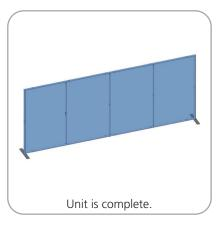


**STEP 3: ATTACH GRAPHIC** 









## **Check out these related products:**

The Formulate line is a collection of stylish, ergonomically designed tabletop, 8ft, 10ft, 20ft exhibits, hanging structures, and display accessories. Formulate combines state-of-the-art zipper pillowcase dye-sublimated fabric coverings with a premium lightweight aluminum structure. Formulate is efficient, easy to assemble and disassemble, and offers remarkable style options and choices.

