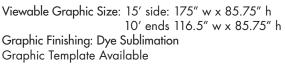
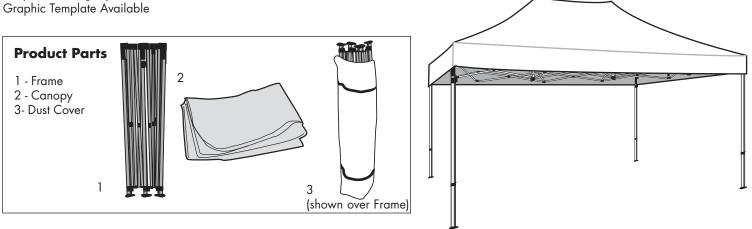
Product Specifications



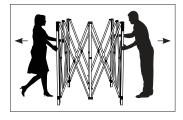


Set-Up

Step 1

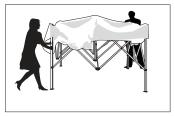
Remove the Frame (1) from the Dust Cover (3) and place it at your desired location.

In tandem with another person, separate the legs of the tent until they are extended a full arms length.



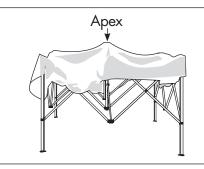
Step 3

Stand diagonal to each other and separate the frames legs. The frame will open a little at a time so alternate ends until the Frame (1) no longer expands.



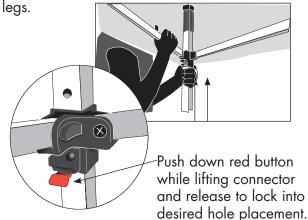
Step 2

Unfold your Canopy (2) and drape over the tent's Frame (1). Attach the Canopy (2) by connecting the loop strips on the canopy corners with the hook strips on the frame's four legs. Position the canopy's apex with the center pole of the Frame (1).



Step 4

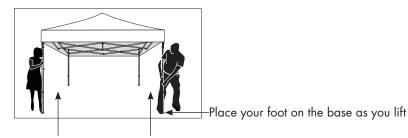
Lift the expanding section of the frame upwards until the four sliding connectors lock into place on the frame's



Set-Up Continued...

Step 5

Place your foot on the base of the tent leg as you release and extend the telescoping legs. Raise the tent to your desired height and lock the legs into place.



Secure with Stakes - Sold Separately

Simply drive the stakes through the holes in the feet and into the ground (Option 1) OR Secure by looping rope through the "D" ring located on each tent corner (Option 2).

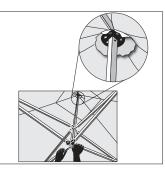






Step 6

Lift the (2) apexes of the canopy up into place by turning the crank counterclockwise until the canopy is taut.



Secure with Ballast - Sold Separately

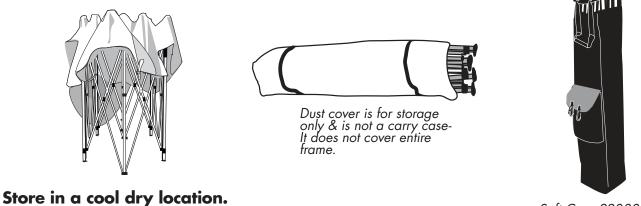
Simply strap the Ballast to the legs and fill with water or sand.



Fill with water or sand.

Storage

Leave Canopy (2) on Frame (1) and Collapse unit. Place provided dust cover over Frame (1) with feet exposed, or place in available Soft Case item # 220080 (Not Included.



Soft Case 220080

.

Care

To clean, wipe with damp cloth.

Warranty Information: All products are designed to provide the user with a cost-effective and durable product. Standard warranty is a 'one year parts and labor' warranty which warrants product against defects in material and workmanship. It does not cover damage due to accidents, abuse, or normal wear and tear. Products found to be defective will be replaced or repaired at factory's discretion.