
# Luna-2

#### OR-K-LU2

Orbital Express Truss™ features over 40 professionally designed "off-theshelf" kits for a variety of booth sizes and configurations. Each kit comes complete with all the parts, fixtures and fittings you need to create a successful exhibit, including (depending on the kit) low voltage spotlights and adjustable tabletops. A benefit to this versatile system is that it enables you to reconfigure kits in multiple ways and combinations using the same parts. Orbital Express Truss can also be easily customized!





We are continually improving and modifying our product range and reserve the right to vary the specifications without prior notice. All dimensions and weights quoted are approximate and we accept no responsibility for variance. E&OE. See Graphic Templates for graphic bleed specifications.

## features and benefits:

#### - Kit includes:

- 21 x 6-way junction boxes
- 6 x 36" straight truss lengths
- 24 x 46" straight truss lengths
- full set of quicklock connectors
- 4 x 50 watt spotlights
- 1 x OCF molded case
- 1 x OCF2 molded case

#### - 10' x 20' kit size

- Custom appearance
- Tooless assembly
- Simple twist and lock design
- 5 year warranty against
- manufacturer defects

### dimensions: Hardware: Graphics: Fits in a 10' x 20' space Total finished size: Panels L1 & L3: 98.25" w x 6" h Panels L2 & L4: 100"w x 83.75"h Shipping: \*All dimensions available in millimeters 1 OCF case: Please be sure to include a 2" bleed around 51"l x 38"w x 24"h perimeter. 1295.4mm(l) x 965.2mm(w) x 609.6mm(h) 1 OCF2 case: 51"l x 51"w x 24"h 1295.4mm(l) x 1295.4mm(w) x 609.6mm(h) Approximate weight: 570 lbs / 259 kgs DISPLAYS<sup>™</sup> OVER 50 000 CUSTOMERS SERVED SINCE 1999 www.camelbackdisplays.com additional information:

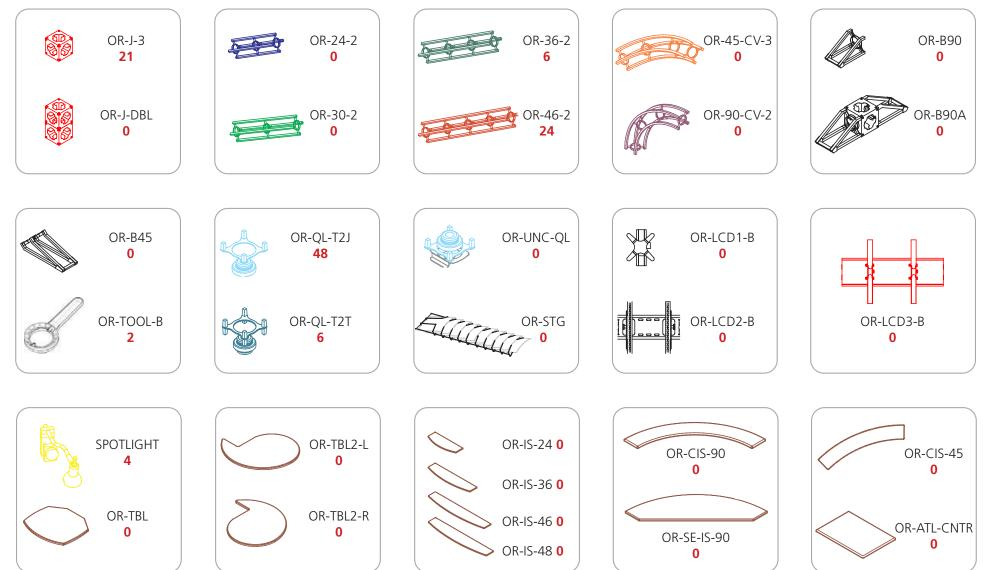
Graphic materials: Dye sublimated panels

- Lumina 1, 50 watt spotlight

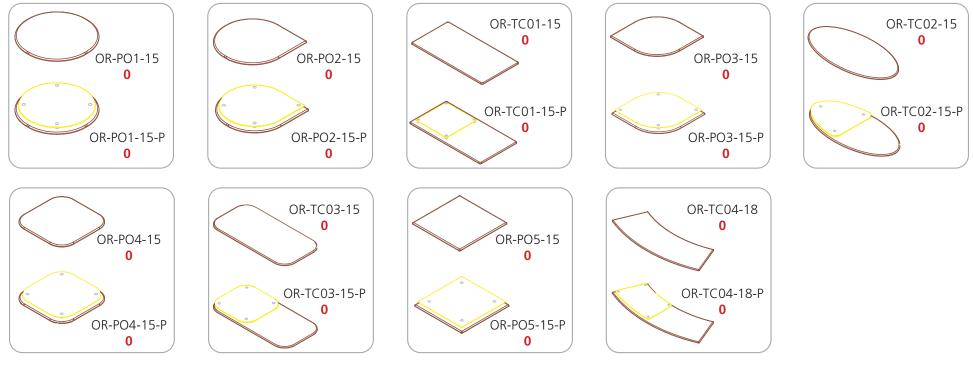
- Tabletop color options: (if applicable)



#### LUNA-2 PIECE COUNT:



## LUNA-2 TABLETOP ACCESSORY PIECE COUNT:



LUNA-2 CASE COUNT:



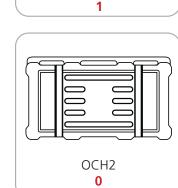




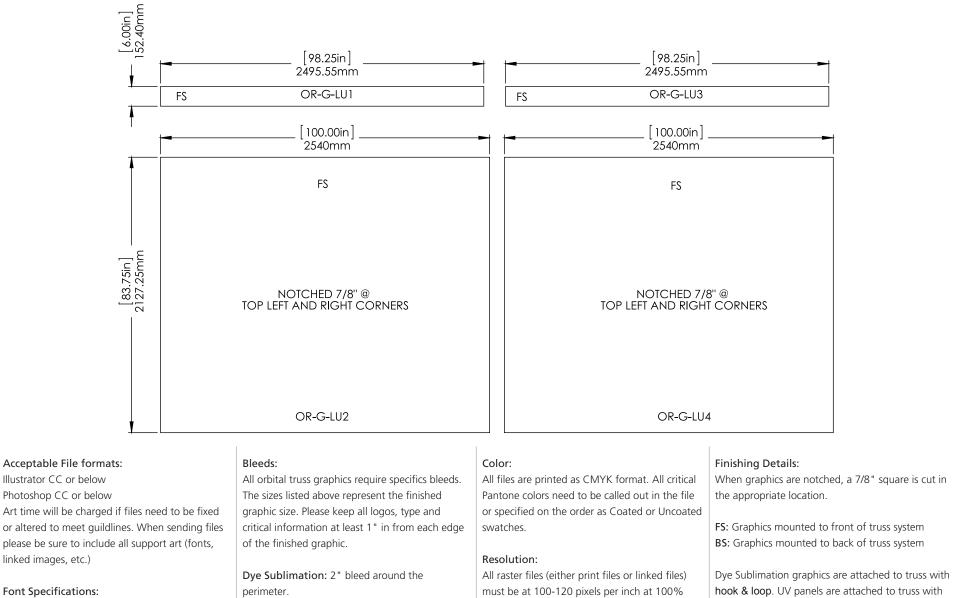








#### LUNA-2 GRAPHIC SPECS: AVAILABLE GRAPHICS – DYE SUBLIMATION



Fonts must be converted to outlines.

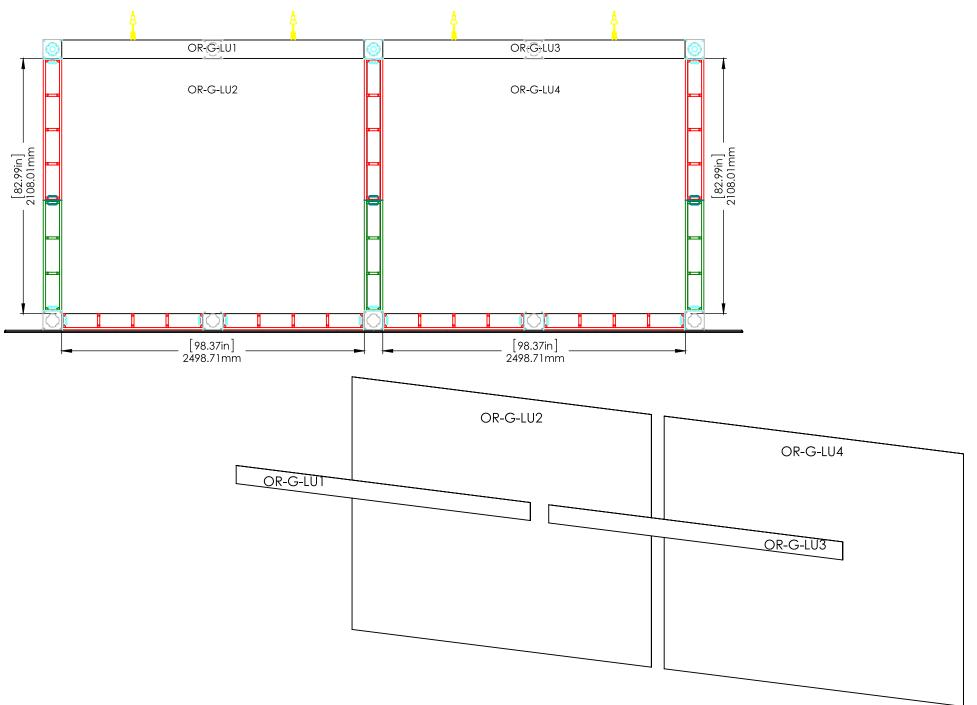
#### To ensure quality, please note:

Each graphic has a specific code or number located on the graphic. The electronic print files provided must be named accordingly. Using this coding system will allow us to preflight and prepare your files for print more efficiently. If you fail to provide your graphic files in this format, additional charges may be necessary to complete your printed materials.

magnet.

UV: 1/2 " bleed around the perimeter.

LUNA-2 GRAPHIC LAYOUT:



## LUNA-2 FLOOR PLAN:



10'd x 20'w Inline

