

# **Hercules 11**

#### OR-K-HC11

The Hercules line of Orbital Express Truss<sup>TM</sup> features basic backwalls and kits in a variety of sizes to suit a range of space needs. A benefit to this versatile system is that it enables you to reconfigure kits in multiple ways and combinations using the same parts. Simply add or detract from any Hercules kit to create a new appearance for every event or tradeshow!





We are continually improving and modifying our product range and reserve the right to vary the specifications without prior notice. All dimensions and weights quoted are approximate and we accept no responsibility for variance. E&OE. See Graphic Templates for graphic bleed specifications.

## features and benefits:

- Kit includes:
- 7 x 6-way junction boxes
- 5 x 36" straight truss lengths
- 5 x 46" straight truss lengths
- 8 x 45° curved truss lengths
- 3 x junction base A
- 1 x full set of quicklock connectors
- 4 x 50 watt spotlights
- 1 x OCF2 molded case

- 10' x 20' kit size
- Custom appearance
- Tooless assembly
- Simple twist and lock design
- 5 year warranty against manufacturer defects

#### dimensions:

Hardware:	Graphics:
Fits in a 10' x 20' space	Panels HC11-1 & HC11-3: Total visual area: 43"w x 83.75"h
	Panels HC11-2 & HC11-4: Total visual area: 38.125"w x 83.75"h
	*All dimensions available in millimeters
Shipping:	Please be sure to include a 2" bleed around perimeter.
1 OCF2 case: 51"l x 51"h x 24"d 1321mm(l) x 1321mm(h) x 610mm(d)	
Approximate weight: 308.75 lbs / 140 kg	
	CAMELBACK OVER 50,000 CUSTOMERS SERVED SINCE 1999

#### additional information:

- Graphic materials: Dye sublimated or UV panels
- Lumina 5, 50 watt spotlight

- Tabletop color options: (if applicable)



silver





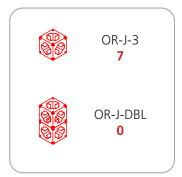
www.camelbackdisplays.com

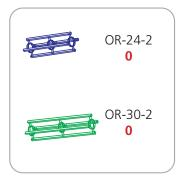


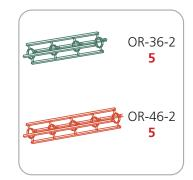
black

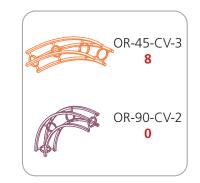
mahogany natur

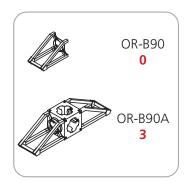
# HERCULES 11 PIECE COUNT:







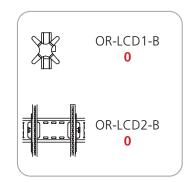


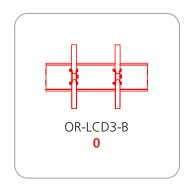




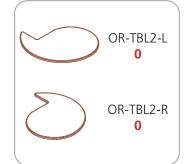


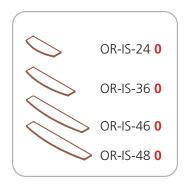


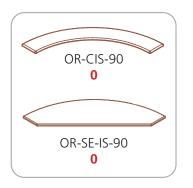


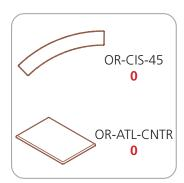




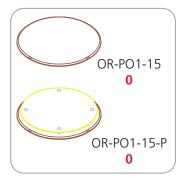


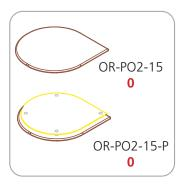


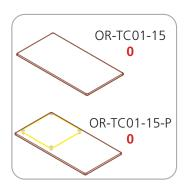


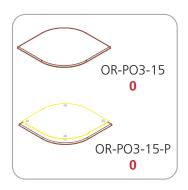


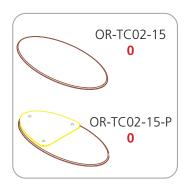
# HERCULES 11 TABLETOP ACCESSORY PIECE COUNT:

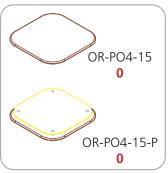


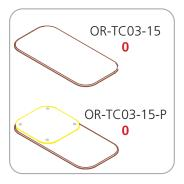


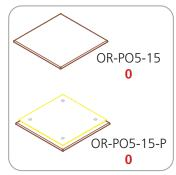


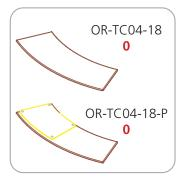






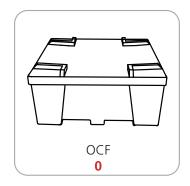






HERCULES 11 CASE COUNT:



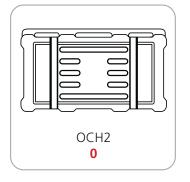




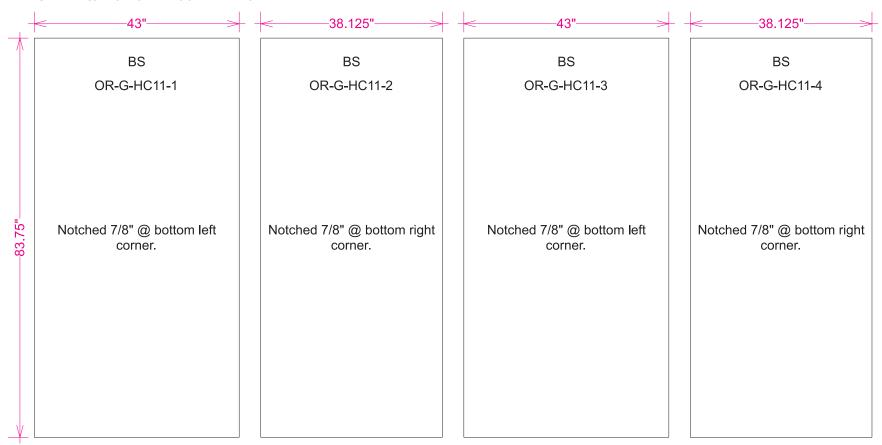








## HERCULES 11 GRAPHIC SPECS: AVAILABLE GRAPHICS – UV & DYE SUBLIMATION



#### Acceptable File formats:

Illustrator CS6 or below Photoshop CS6 or below

Art time will be charged if files need to be fixed or altered to meet guildlines. When sending files please be sure to include all support art (fonts, linked images, etc.)

## **Font Specifications:**

Fonts must be converted to outlines.

#### Bleeds:

All orbital truss graphics require specifics bleeds. The sizes listed above represent the finished graphic size. Please keep all logos, type and critical information at least 1" in from each edge of the finished graphic.

**Dye Sublimation:** 2" bleed around the perimeter.

UV: 1/2" bleed around the perimeter.

## Color:

All files are printed as CMYK format. All critical Pantone colors need to be called out in the file or specified on the order as Coated or Uncoated swatches.

#### Resolution:

All raster files (either print files or linked files) must be at 100-120 pixels per inch at 100%

#### Finishing Details:

When graphics are notched, a 7/8" square is cut in the appropriate location.

 $\textbf{FS:} \ Graphics \ mounted \ to \ front \ of \ truss \ system$ 

BS: Graphics mounted to back of truss system

Dye Sublimation graphics are attached to truss with **hook & loop**. UV panels are attached to truss with magnet.

# To ensure quality, please note:

Each graphic has a specific code or number located on the graphic. The electronic print files provided must be named accordingly. Using this coding system will allow us to preflight and prepare your files for print more efficiently. If you fail to provide your graphic files in this format, additional charges may be necessary to complete your printed materials.

SCALE REF = 5ft

