## 4' Dynamo Trifecta<sup>™</sup> Display and Graphic Panels

# Congratulations on the purchase of your Dynamo Trifecta<sup>™</sup>.

#### **Owner's Manual**

Includes: Parts List Assembly Instructions Disassembly Instructions Storage Instructions Care Instructions Warranty Information

Please read all of the information carefully and contact your distributor or supplier with any issues.

#### **Parts List**

**Important:** Before you begin please count and inspect all pieces.

- 1 Dynamo Trifecta™ (A)
- 1 Soft Carry Case (B)
- 3 Graphic Panels (C)


#### **Assembly Instructions**

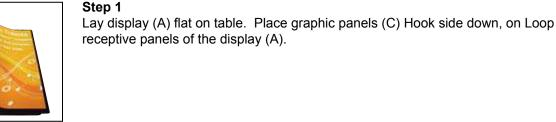
**Step 2** Unfold side panels to approximately 30° angles and set on tabletop.


#### **Disassembly Instructions**



Fold panels together in Z-shaped pattern, and lay it flat.











#### **Storage Instructions**



Store in soft carry case (B).

#### **Care Instructions**

Spot clean with damp cloth.

### Warranty Information

All products are designed to provide the user with a cost-effective and durable product. Standard warranty is a 'one year parts and labor' warranty which warrants product against defects in material and workmanship. It does not cover damage due to accidents, abuse, or normal wear and tear. Products found to be defective will be replaced or repaired at factory's discretion.